





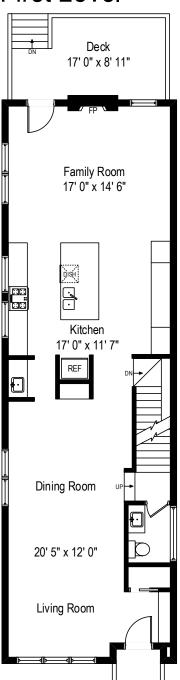
First Level **Lower Level**

Bedroom 4 13' 1" x 11' 0"

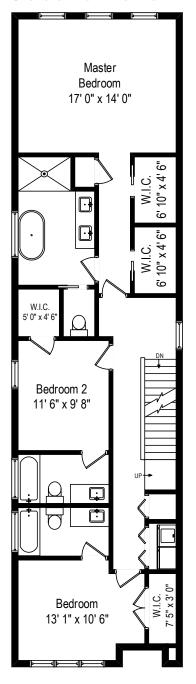
Study 11' 7" x 10' 6"

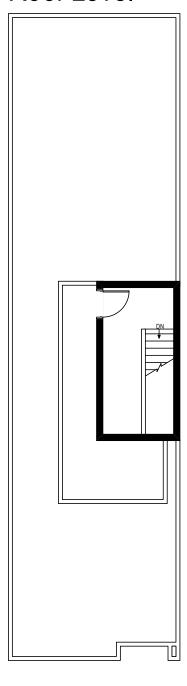
SP EP WH

Utility Room



Second Level Roof Level







Recreation Room

21' 11" x 15' 6"

